

GO TO: diroofseamers.com

Once you are on the website click on RENTAL FORMS



Click on: Roof Seamer Rental Form

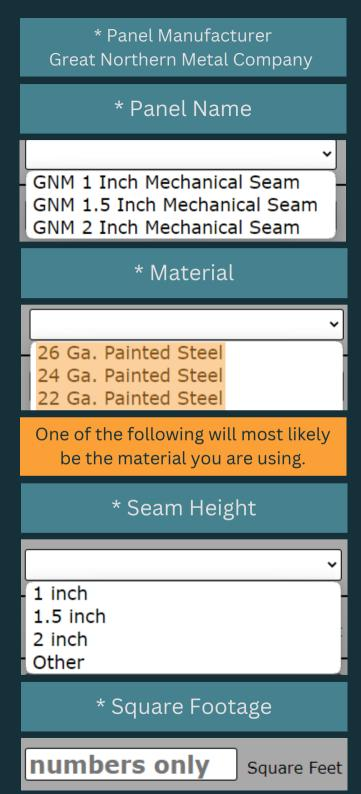
Fill out the following

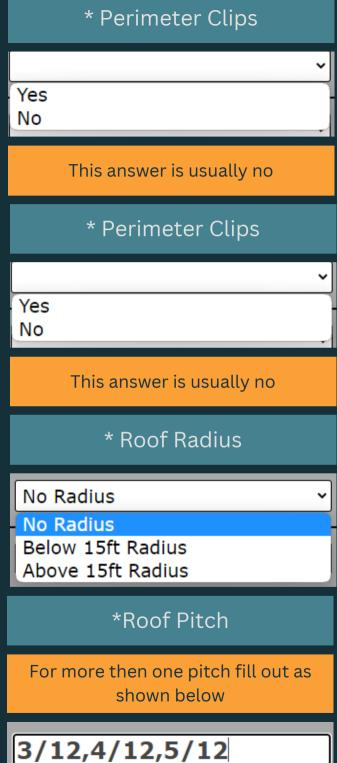
*We need to know when the order is placed if this job is new construction or if it is a preexisting building.

*Is this your first time renting from D.I. Roof Seamers?

* P.O./Job Number

Put the job name you have for your project





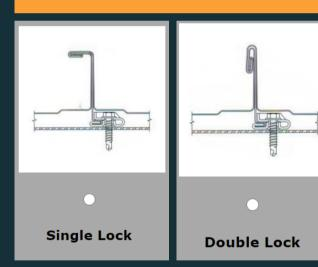
*Finished Seam Profile

Everything needs to be filled out before selecting "Finished Seam Profile

*Single Lock

*Double Lock

Single Lock or Double lock need to be selected. GNMC recommends doub



Attention:

All seams require hand crimpers.

Make sure to order if you do not own one.

DI strongly recommends the use of DI Crimpers in conjunction with DI Roof Seamers



Shipping information

Be sure the address you fill out for shipping is an address that UPS can deliver to

* Pre Paid Shipping Label

Have the check box selected to ensure an easy return when done.

HOW TO RENT A ROOF SEAMER







